MDIN60W series

60W Constant Voltage Din Rail Power Supply





■ Features:

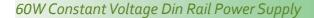
- Constant voltage design
- Protections: Short circuit / Overload / Over voltage / Over temperature
 - Cooling by free air convection
 - Can be installed on DIN RailTS-35/7.5 or 15
 - Universal input voltage range
 - DC ok signal (Relay type)

CE SELV LPS

© ELECTRICAL SPECIFICATION				
MODEL	MDIN60W12	MDIN60W24		
ОИТРИТ				
Rated Voltage	12V	24V		
Rated Current	5A	2.5A		
Current Range	0 ÷ 5A	0 ÷ 2.5A		
Rated Power	60W	60W		
No Output Voltage (max.)	12.6V	25.2V		
Voltage Adjustment Range [6]	11.5 – 15V	23 – 29V		
Line Regulation	± 0.5%			
Load Regulation	± 1%			
Voltage Tolerance [3]	± 5%			
Ripple & Noise (max.) [2]	305mV _{P-P}			
Setup, Rise Time [4]	max. 460ms, max. 10ms / 230VAC at full load			
Hold up Time (typ.)	110ms / 230VAC at full load			
INPUT				
Voltage Range	90 ÷ 264VAC			
Frequency Range	47 ÷ 63Hz			
Efficiency (typ.)	82%	82%		
AC current (typ.)	0.5A / 230VAC, 1A / 115VAC,			
Inrush current (max.)	90A / 230VAC(25°C)			
No Load Power Consumption (max.)	1.0W			
PROTECTIONS				
Const Command	Range: 110 ÷ 140%			
Over Current	Type: hiccup mode. Recovers automatically after fault condition is removed.			
Short Circuit	Type: hiccup mode.	Type: hiccup mode.		
Over Malhama	14 ÷ 17V	28 ÷ 35V		
Over Voltage	Type: shut down output voltage. Re-power on to recovery.			
Out Town and the	Range: 110°C ± 10°C			
Over Temperature	Type: shut down output voltage. Re-power on to recovery.			

MDIN60W-spec-EN-R3 21.08.2023

MDIN60W series





WORKING ENVIRONMENT

Working Temperature	-20°C ÷ +50°C	
Working Humidity	45 ÷ 85% RH non-condensing	

Storage Temperature and Humidity -30°C ÷ +70°C, 10 ÷ 95% RH non-condensing

SAFETY AND EMC REGULATIONS

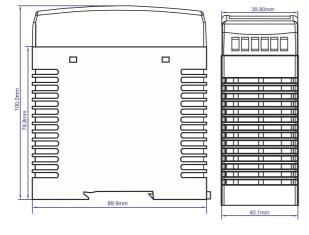
Safety Standards	Compliance to EN62368-1	
Withstand Voltage	IN/OUT: 3kVAC, IN/GND: 2kVAC, OUT/GND: 0.5kVAC	
EMC Emission	Compliance to EN55032	
EMC Immunity	Compliance to EN55024	
Harmonic Current Compliance to FN61000-3-2, FN61000-3-3		

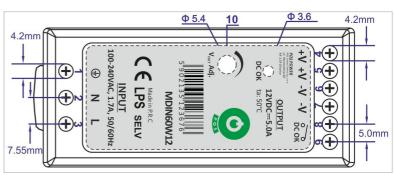
OTHERS

	Dimensions	100 x 90 x 40mm (L x W x H)		
	Weight and Packing	0.3kg		
	EAN Code	5 90 2 1 3 5 1 2 3 6 7 6	5 90 2 1 3 5 1 2 3 6 8 3	

- 1. All parameters NOT specially mentioned are measured at 230VAC input, rated load and 25°C of ambient temperature.
- 2. Ripple & noise are measured at 20MHz of bandwidth by using a 12" twisted pair-wire terminated with a 0.1µF i 47µF parallel capacitor.
- 3. Tolerance includes set up tolerance, line regulation and load regulation.
 4. Setup and rise time is measured from 0 to 90% rated output voltage.
- 5. Power supply is considered as component not indented to apply by end-user. Power supply meets safety and EMC standards however the final equipment with power supply must be re-quality to comply with EMC Directives.
- 6. By built-in potentiometer.

OMECHANICAL SPECIFICATION





	PIN ASSIGNMENT				
No.	Assignment	No.	Assignment		
1	Input: GND	6,7	Output: U _{ouт} -		
2	Input: AC/N	8,9	Output: DC OK		
3	Input: AC/L	10	U _{OUT} Potentiometer		
4,5	Output: U _{out} +				

MDIN60W-spec-EN-R3 21.08.2023 2/2